MAGAZINE COVERS WORKSHEET - Group work - TEACHER'S KEYS

Study the following documents:

- Do some research about what happened to be covered by the magazine. Write a brief summary for each cover / event. (2 /4 sentences)
- Match each cover with a year "1966 1985 1986 1987 1990 1993 1994 1999 2008 2013"

or do the matching activity online and check your answers : $\underline{\text{http://cms.ac-}}$


martinique.fr/discipline/anglais/file/apartheid/covers-quiz.htm



1987



2013



1994





1985














1990

1993



<u>Make</u>	<u>your own Time</u> cover
and w	rite a summary of the feature article or
report	in your issue

Masthead (3)

Dateline (1)

Main coverlines (5)

Author's name (6)

Additional cover lines (1)

Background image (4)

1994

More resources for teachers

Design tutorial elements of a magazine cover

www.youtube.com/watch?v=5ewm8H6vwhk

Students watch the video to identify the following parts of a magazine cover

- 1- cover image
- 2- masthead
- 3- cover lines/headlines
- 4- kicker in large font + explainer line in smaller font
- 5- bar code bottom left
- 6- date line + price
- 7- model credit possible
- 8- flashed and slashes (puffs) to advertise a promotion

Time cover generator:

http://www.writeonit.org/magazine-cover?step=2&img_name=39.jpg
(generated date may not correspond to your desired issue date)

How to write the feature article – follow the guidelines

 $\underline{http://www.bangkokpost.com/education/head.htm}$

Readwritethink printing press to generate an article (edit the template) http://www.readwritethink.org/files/resources/interactives/Printing Press/

Cover rubric

http://www.docstoc.com/docs/132375370/ATT-4---Magazine-cover-rubricdoc